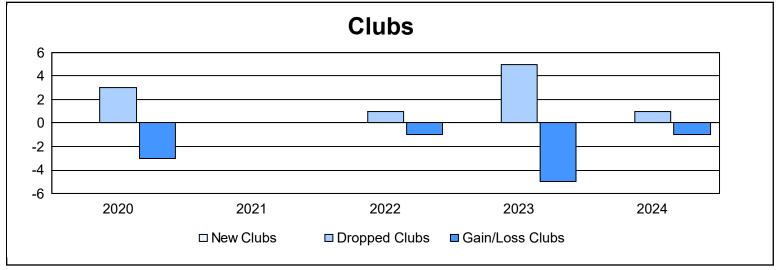
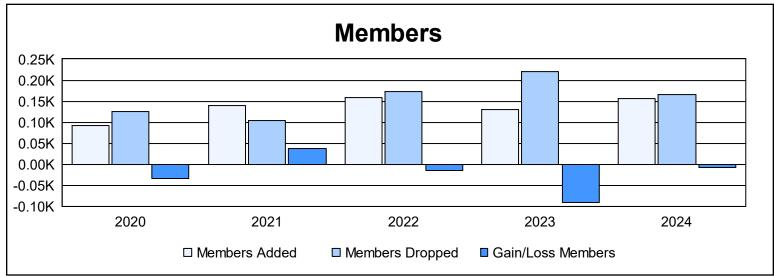
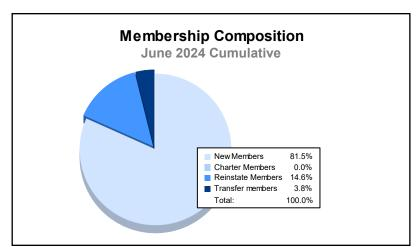
District 11 A2

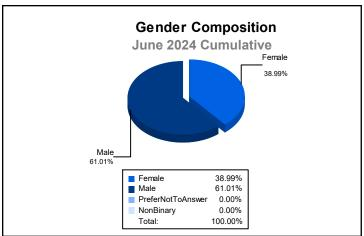
As of June 2024 Cumulative

Year	New Clubs	Dropped Clubs	Gain/ Loss Clubs	New Members	Charter Members	Reinstate Members	Transfer Members	Total Member Added	Total Members Dropped	Gain/ Loss Members
2019-2020	0	3	-3	79	1	8	4	92	125	-33
2020-2021	0	0	0	130	1	4	5	140	103	37
2021-2022	0	1	-1	143	0	10	5	158	172	-14
2022-2023	0	5	-5	110	3	9	9	131	221	-90
2023-2024	0	1	-1	128	0	23	6	157	165	-8
Average	0	2	-2	118	1	11	6	136	157	-22









MBR0065 Page 2 of 2 8/14/2024 5:22:46PM